Library Books for Nook

Jasmine Digital Library guidelines

- A Dorchester County Library card is required to check out books.
- You may check out 5 books per library card at one time.
- You may place 3 items on hold at a time.
- Hold notices are sent through email.
- Once notified of a hold, you have 3 days to check out the book.
- When browsing, add titles to your cart. Titles remain in your cart for 30 minutes before being returned to the collection.
- There are no renewals and no overdue fines. Books are removed from your device the day the book is due.

To begin

Create a free Adobe account. Go to http://www.adobe.com . Click **Sign in**. Then click **Create an Adobe Account.** Fill in all required fields only. Click ***Sign out***.

Go to the **Jasmine Digital Library** page: http://jasmine.lib.overdrive.com
Scroll to the bottom of the page and click **Adobe Download Adobe Digital Editions for eBooks**.

At the next page, click Get **Adobe** Digital Editions.
Click Install, install to begin the download. Accept all directions. Enter your Adobe email and password to authorize your computer (your computer must be authorized).

To download epub books:

Return to the Jasmine Digital Library page: http://jasmine.lib.overdrive.com
Browse collection to check out or place titles on hold.
For Nooks, select the ePub Book format ***only***.

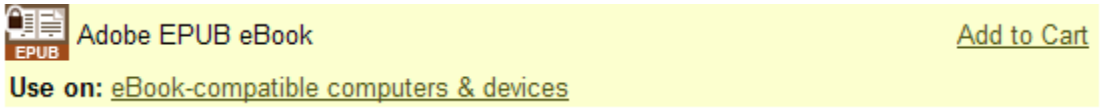

Click **Add to cart**, then click **proceed to checkout**. **Check out** the book.
Click **Download**.
Adobe Digital Editions will open and the book will begin to download.
Connect your device to your computer using your Nook usb cable.

In **Adobe Digital Editions Library View,** locate your device on the left hand side.

From the right hand side, **click and drag the title to your device**; release the mouse.

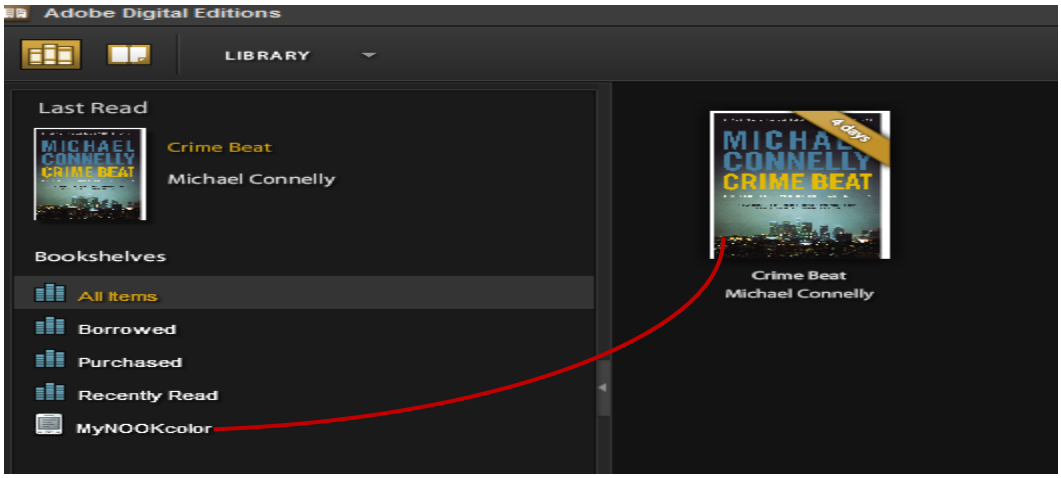

The book is now on your Nook.

Safely remove the device from your computer, by clicking on the **green arrow** in the notification area of your computer. Click **once and select Safely Remove Hardware**.

Locate the book in either **Documents or Files** on your Nook. Click the title to begin reading.

To return a book early:

Open **Adobe Digital Editions**, click the in the upper left corner of the book title. From the drop down menu, select Return Borrowed Item.

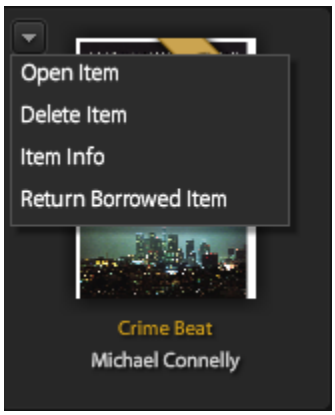

Reminder! - ***Sign out of your Jasmine Digital Library account!***

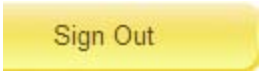

DORCHESTER COUNTY LIBRARY

E-Book assistance available

Thursdays 2:00-5:00 pm at ***both locations***

First Tuesday of each month 5:00-7:30 pm – ***Summerville only***